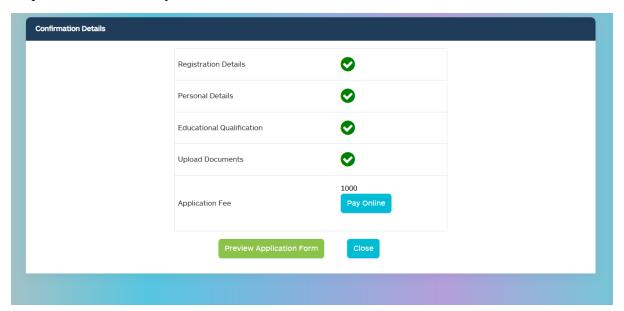
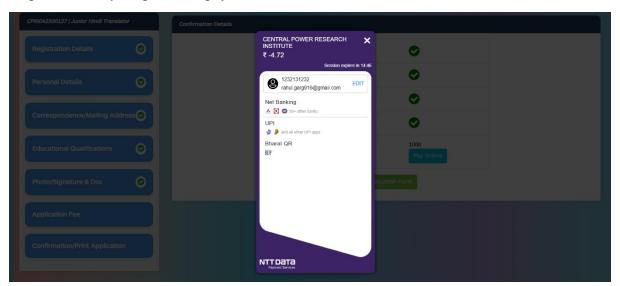
Instructions for the Payment of Application Fees

Note: Application fees are applicable only to candidates belonging to the UR/OBC/EWS categories. Candidates from SC/ST/Female/ESM/PwD (40% and above) categories are exempted from payment.


Step 1: Click on the "Pay Online" tab.



Step 2: Choose your preferred payment mode.



Step 3: Proceed to make the payment.



Step 4: A pop-up will appear indicating the payment status. You may receive one of the following messages:

Payment Success: You will be directed to the next stage.

Payment Failed: You will need to retry the payment. If the amount is debited from your account, it will be refunded within 24 hours.

Payment Processing: Please wait 24 hours for the payment to be settled.

Step 5: Your payment status will be automatically updated in the application

